



#### INTRODUCTION

Serpent enters the small scale competition market with the S240, which like all our previous cars, has been designed to perform straight from the box. Made using top quality materials throughout, the S240 should see you in the winners circle in no time. In fact everything associated with this car is of the highest quality, from the packaging and supplied manuals, right through to the product and race support.

### **INSTRUCTIONS**

Serpent's long tradition of excellence extends to their instruction manuals, and this instruction manual is no exception. The easy-to-follow layout is richly illustrated with 3D-rendered full-color images to make your building experience quick and easy. Following the instructions will result in a well-built, high-performance racecar that will soon be able to unleash its full potential at the racetrack.

### **EXPLODED VIEWS AND PARTS LIST**

The exploded views and parts lists for the Serpent S240 are presented in the Reference Guide section in the back of this manual. The exploded views show all the parts of a particular assembly step along with the Serpent part number. The parts lists indicate the part number and name of each part for easy reference when ordering.

### **SAFETY**

Included with your Serpent S240 kit is a document entitled "Read This First" that covers safety precautions for the assembly and use of this product. We strongly recommend that you thoroughly read and understand that document, and follow all the precautions.

# SERPENT.COM

The printed instruction manual included with your Serpent S240 kit is very complete, though due to continuous product development, more up-to-date information may be provided at our Serpent.com website.

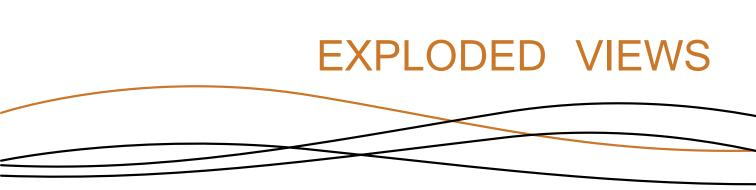
All information about the Serpent S240 is accessible from the Serpent S240 product page found on Serpent.com and can be accessed by simply typing **serpent.com/420002/420003** into your web browsers address bar.

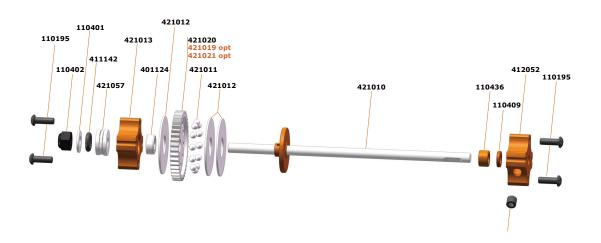
From the Serpent S240 product page you will find the very latest information about your Serpent S240: reports by team drivers and other experts, tips and tricks, setups, image gallery and downloadable files including the latest version of the instruction manual will be made available as downloadable PDF files.

## CONTENTS

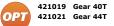
EXPLODED VIEWS

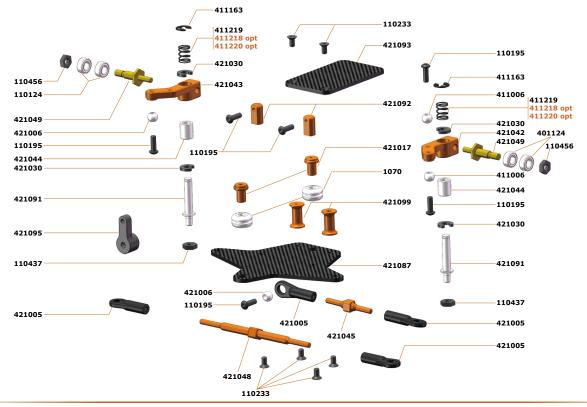
4

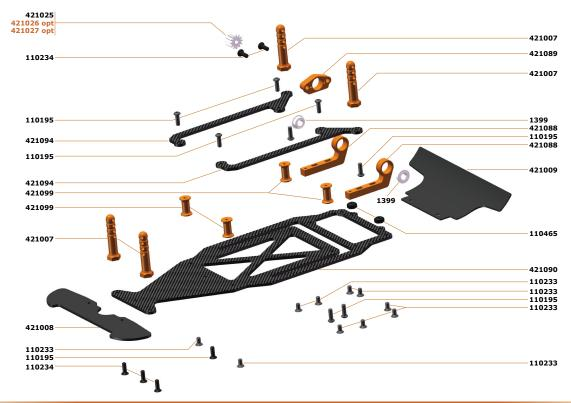




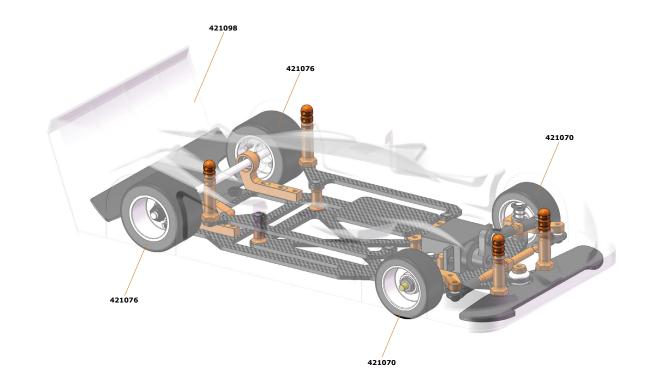
Page 5







Page 7



Page 8







211017
Receiver and
Micro speed
controler



210020 Micro servo

### **SERPENT WEBSITE AND BLOG**

www.serpent.com www.teamserpent.com www.dragon-rc.com

SERPENT PROMO PAGES http://promo.serpent.com
SERPENT FACEBOOK GROUPS http://promo.serpent.com/indexfb.htm
SERPENT ADVANCED MANUALS http://promo.serpent.com/sam/

### SERPENT SOCIAL MEDIA



www.facebook.com/SerpentMRC



www.youtube.com/user/SerpentMRC



www.twitter.com/SerpentMRC



www.plus.google.com/+SerpentModelcars/posts



www.weibo.com/teamserpent

## INSTRUCTION MANUAL





